Building Permit Fees

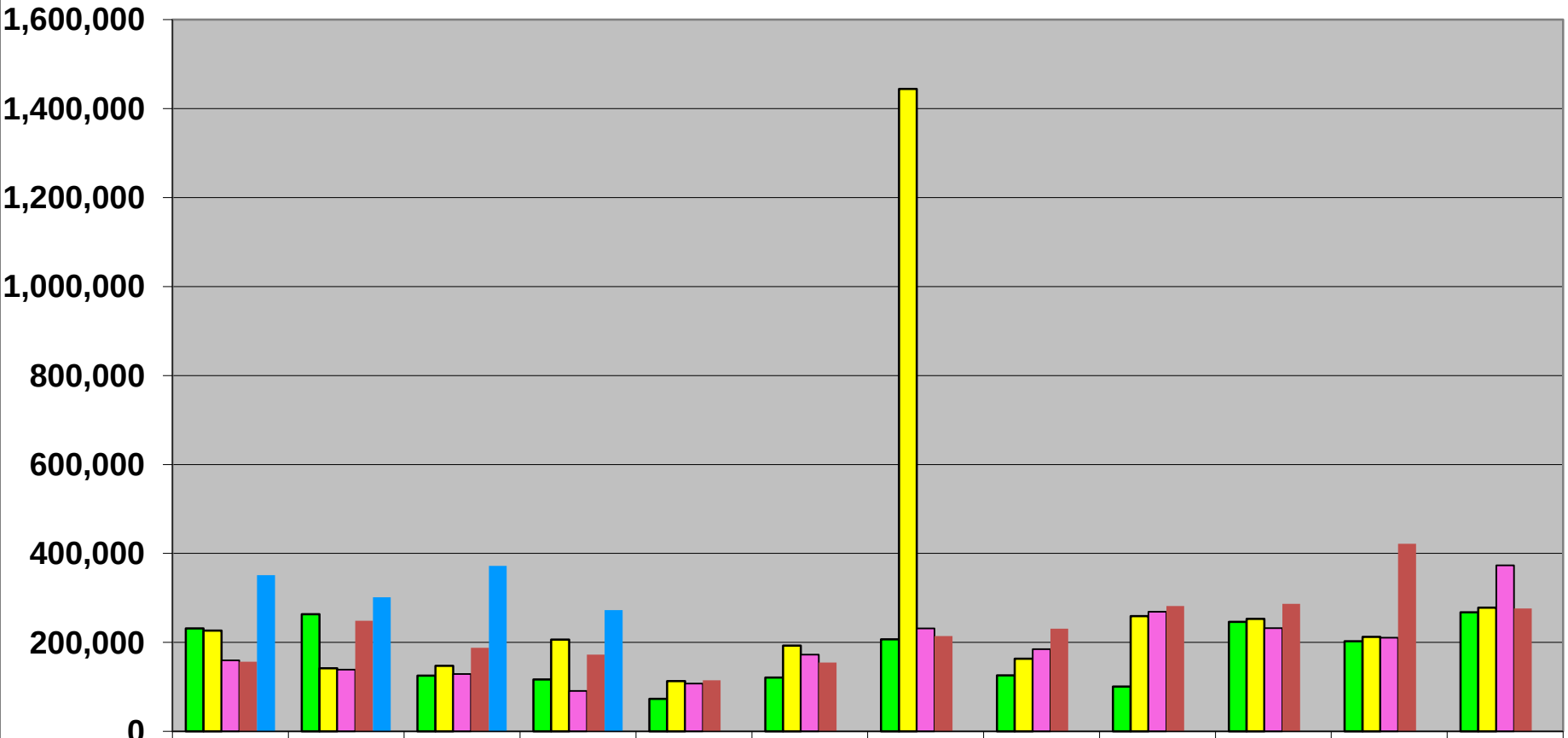

	Jul	Aug	Sep	Oct	Nov	Dec	Jan	Feb	Mar	Apr	May	Jun
2009	231,459	263,141	125,554	116,772	72,889	121,097	206,992	125,785	100,595	246,085	202,931	267,451
2010	226,689	141,789	147,484	206,521	113,343	192,686	1,444,214	163,527	259,136	253,149	212,299	278,029
2011	159,864	138,660	128,824	90,951	107,574	172,835	231,748	184,742	268,945	231,828	210,350	373,276
2012	156,621	248,841	187,908	172,870	114,875	155,052	214,471	230,813	282,020	286,465	421,986	276,041
2013	351,457	301,232	371,764	272,612								

Engineering Permits

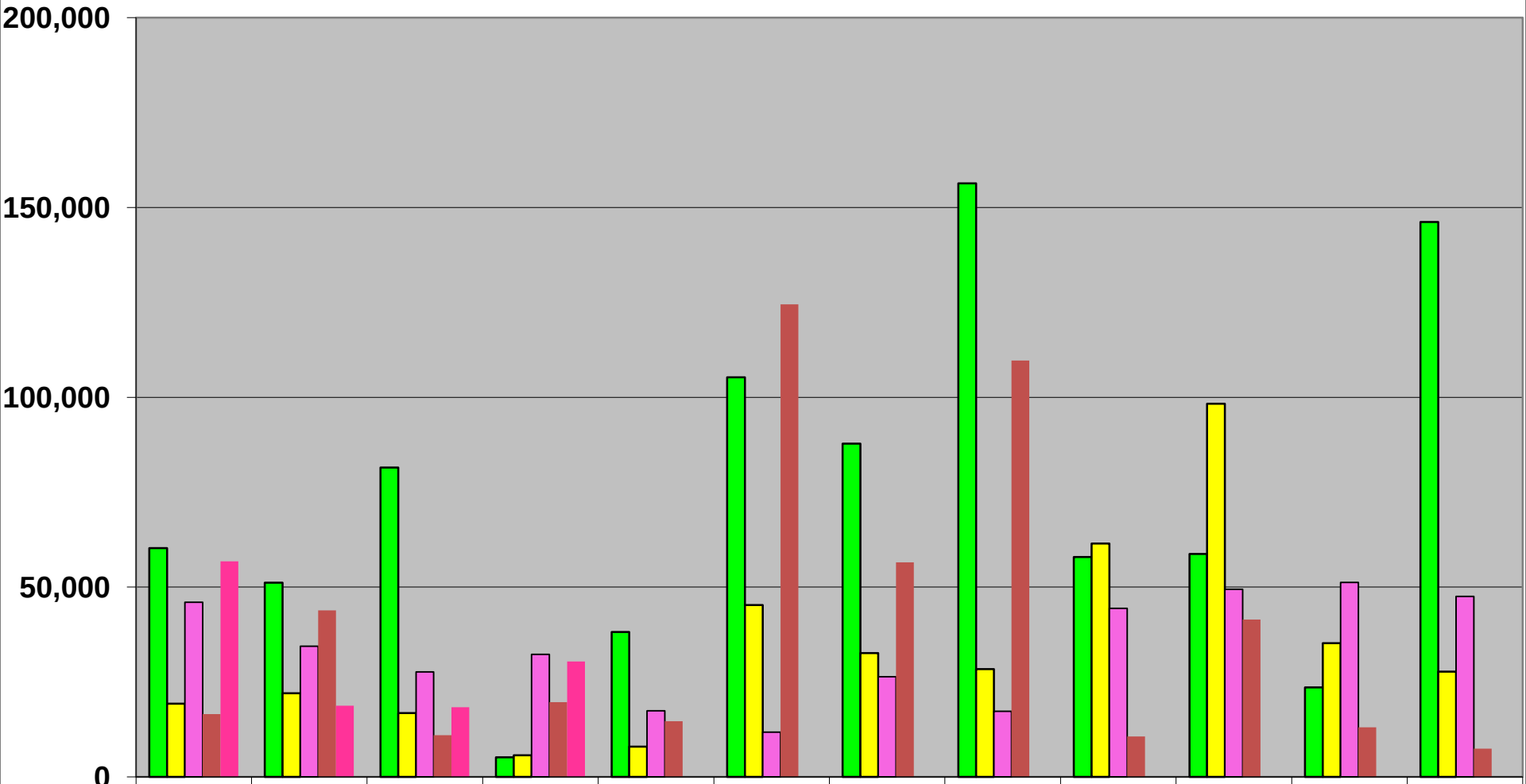

	1	2	3	4	5	6	7	8	9	10	11	12
2009	60,263	51,155	81,459	5,165	38,162	105,263	87,807	156,348	57,885	58,744	23,565	146,159
2010	19,274	22,044	16,782	5,663	7,928	45,281	32,591	28,418	61,456	98,313	35,227	27,731
2011	46,019	34,444	27,634	32,265	17,389	11,805	26,353	17,269	44,397	49,430	51,212	47,512
2012	16,518	43,874	11,001	19,655	14,641	124,479	56,483	109,684	10,631	41,454	13,050	7,394
2013	56,775	18,728	18,348	30,417								

Plan Review Fees

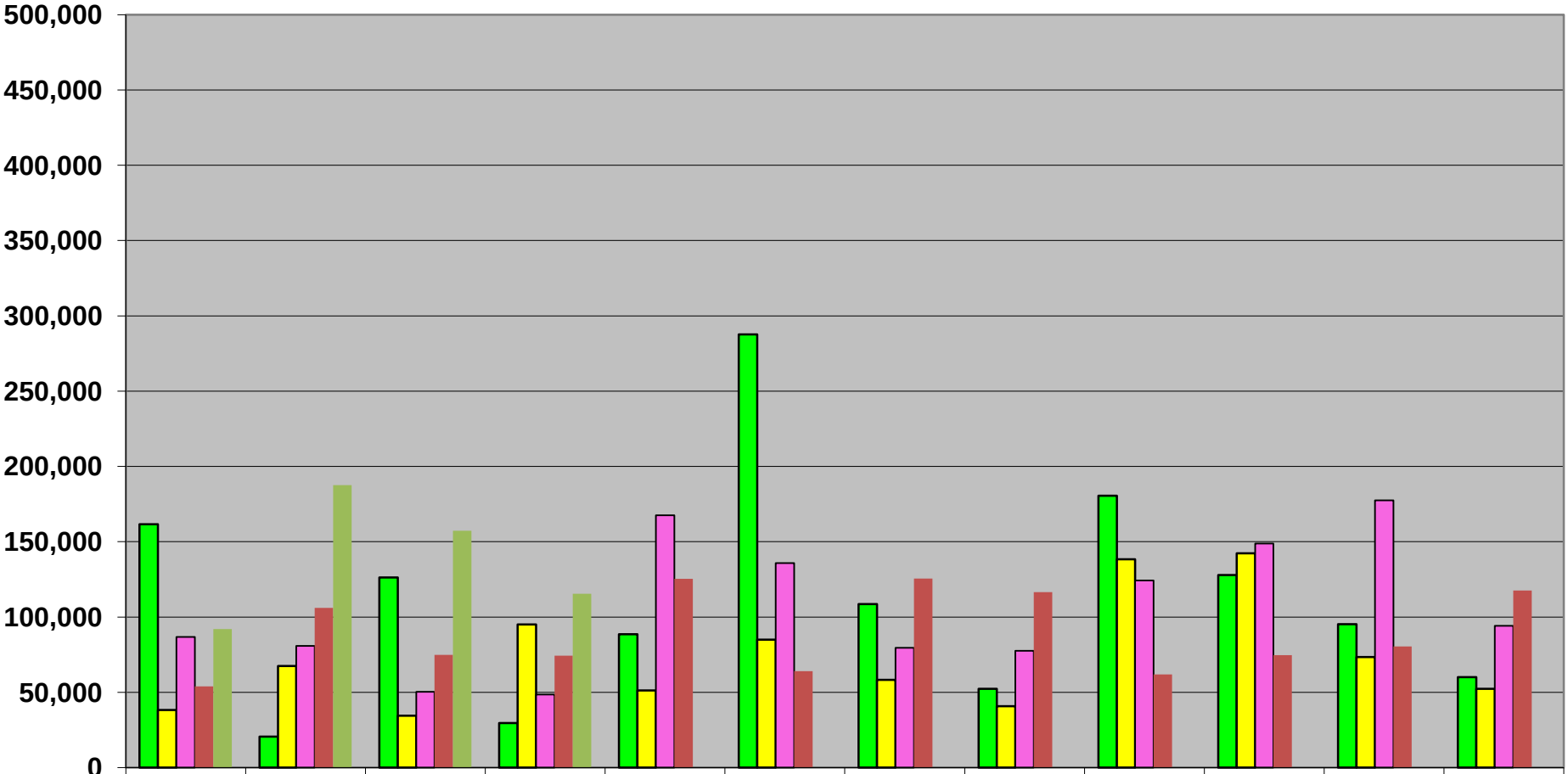

	Jul	Aug	Sep	Oct	Nov	Dec	Jan	Feb	Mar	Apr	May	Jun
2009	161,612	20,577	126,289	29,540	88,627	287,717	108,618	52,227	180,449	127,923	95,181	60,104
2010	38,181	67,541	34,383	94,976	51,211	84,984	58,342	40,717	138,285	142,263	73,321	52,234
2011	86,803	80,747	50,409	48,467	167,526	135,721	79,544	77,588	124,227	148,858	177,487	94,149
2012	53,853	106,041	74,827	74,284	125,311	64,000	125,557	116,482	61,802	74,689	80,496	117,570
2013	91,943	187,568	157,239	115,444								

Total Permit & Plan Review

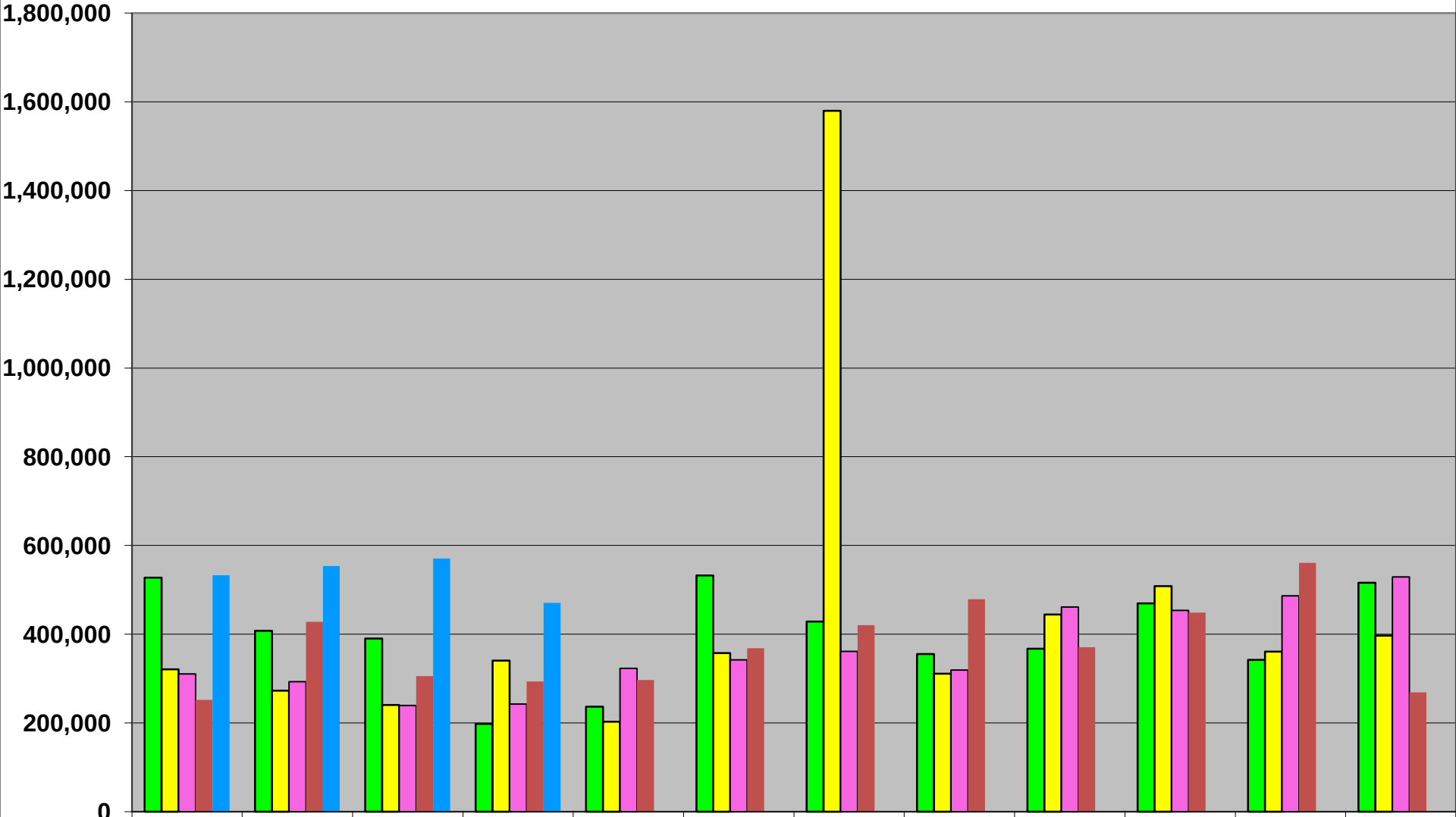

	Jul	Aug	Sep	Oct	Nov	Dec	Jan	Feb	Mar	Apr	May	Jun
2009	527,246	407,695	390,138	197,931	236,787	532,284	428,716	355,225	367,502	469,352	342,409	515,893
2010	320,703	272,589	240,755	340,338	202,897	357,267	1,579,793	311,098	444,462	508,270	360,690	396,622
2011	310,341	292,882	239,347	242,849	323,337	342,145	361,240	319,400	461,593	453,626	486,765	529,316
2012	252,098	428,025	305,683	293,544	296,997	368,220	420,580	479,109	370,387	449,058	560,784	268,872
2013	532,927	553,708	570,685	470,630								